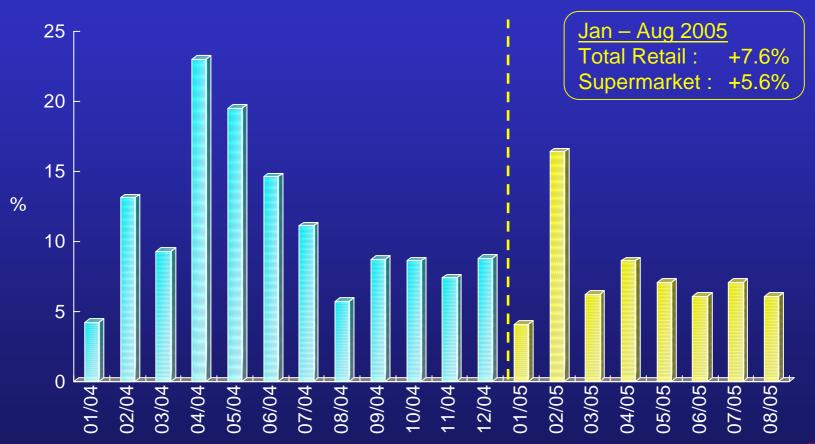


3rd Quarter 2005 Results Presentation





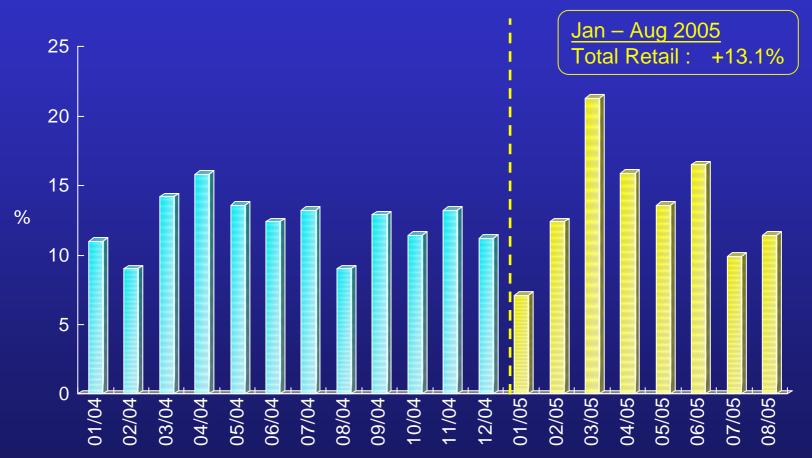
Hong Kong Retail Sales Value Year-on-year % Change







Guangzhou Retail Sales Value Year-on-year % Change





Source: Bureau of Statistics, Guangzhou



Hong Kong Market 3rd Quarter 2005 Update

- Free newspapers
- Irrational rental increases
- Cigarette price war
- Competition heating up





Hong Kong Market 3rd Quarter 2005 Developments

Started renovation to 3G













Southern China & Macau Markets 3rd Quarter 2005 Update

Pace of new store opening picking up

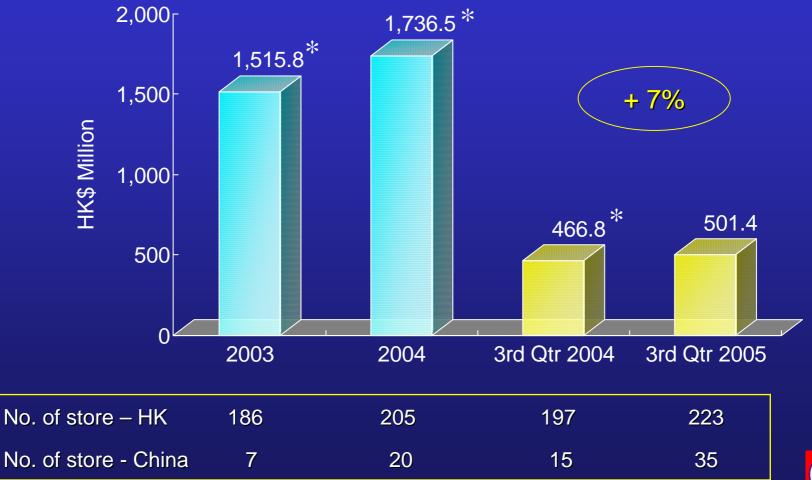
| Guangzhou | 35 |
|------------------|----|
| Zhuhai JV stores | 4 |
| Macau JV stores | 9 |
| ➤ Total | 48 |

Delay in obtaining approval for Dongguan Sun-High acquisition





2005 Financial Results Highlights Group Turnover – 3rd Quarter







Marketing & Promotions











2005 Financial Results Highlights Group Turnover – Sep YTD

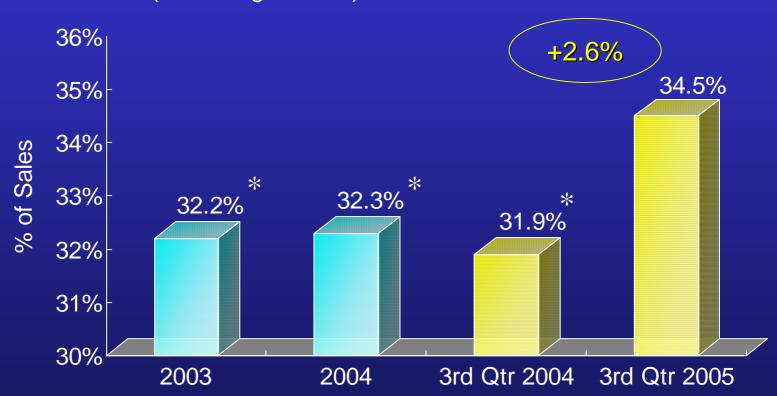






Improvement in Gross Margin / Other Income

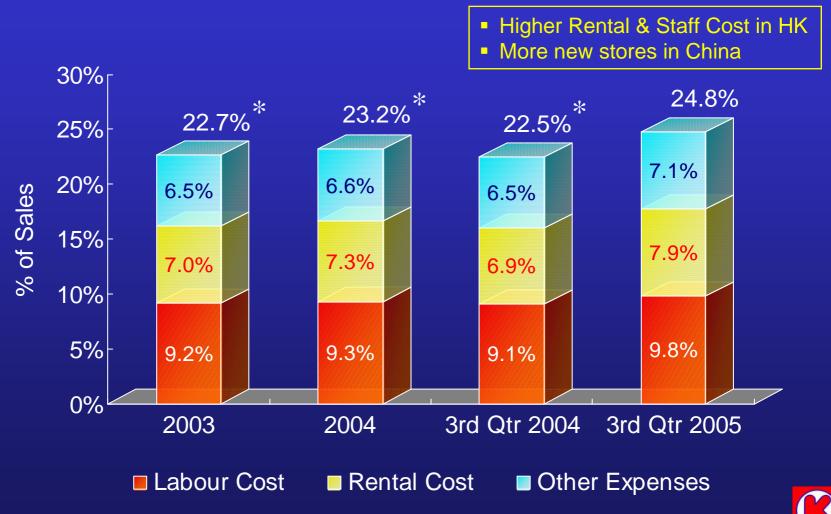
Gross Margin/Other Income as % of Sales (Excluding Interest)





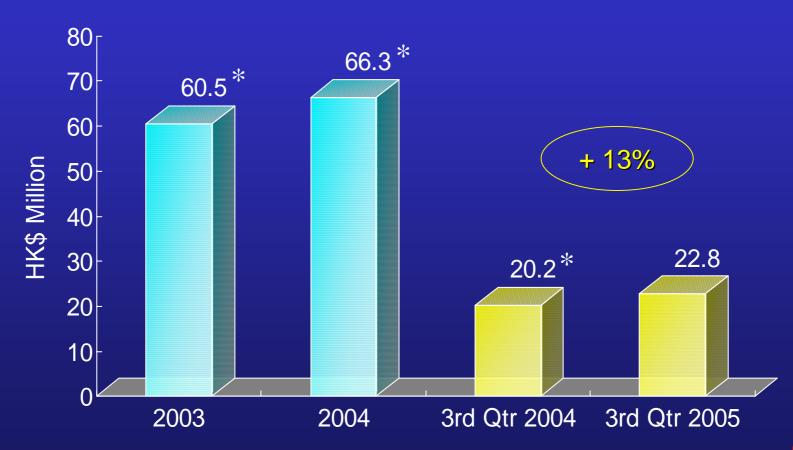


Higher Store Operating Expenses





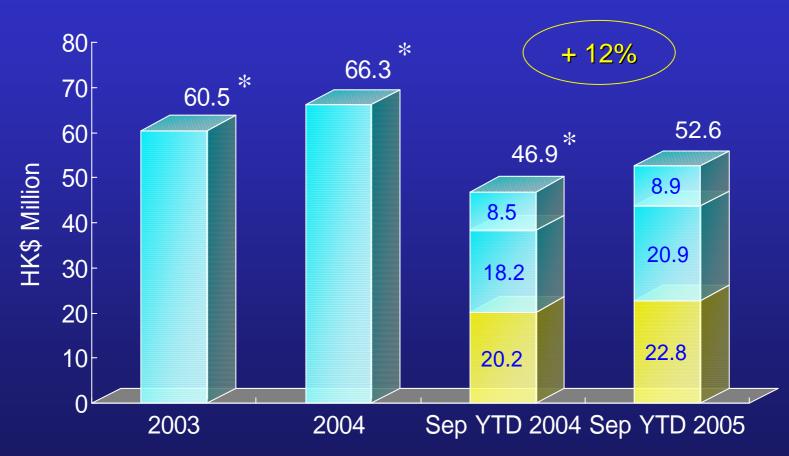
2005 Financial Results Highlights Group Net Profit – 3rd Quarter







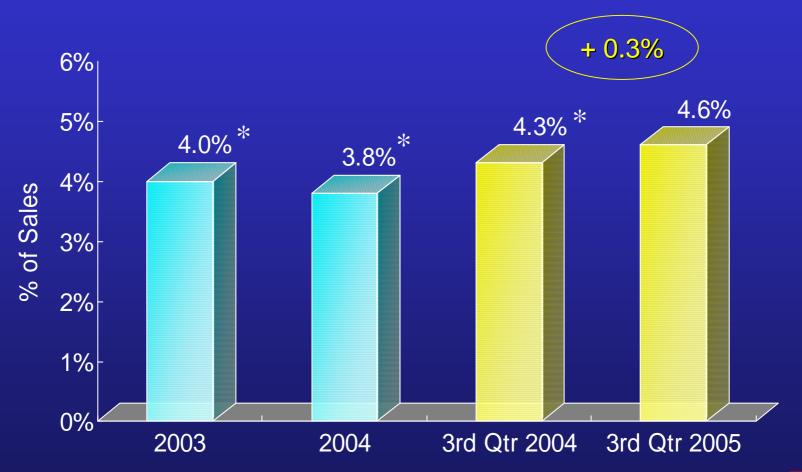
2005 Financial Results Highlights Group Net Profit – Sep YTD







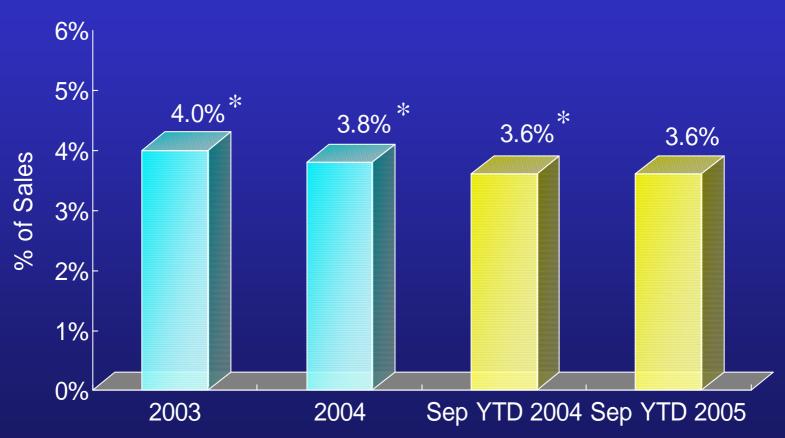
2005 Financial Results Highlights Net Profit as % of Sales – 3rd Quarter







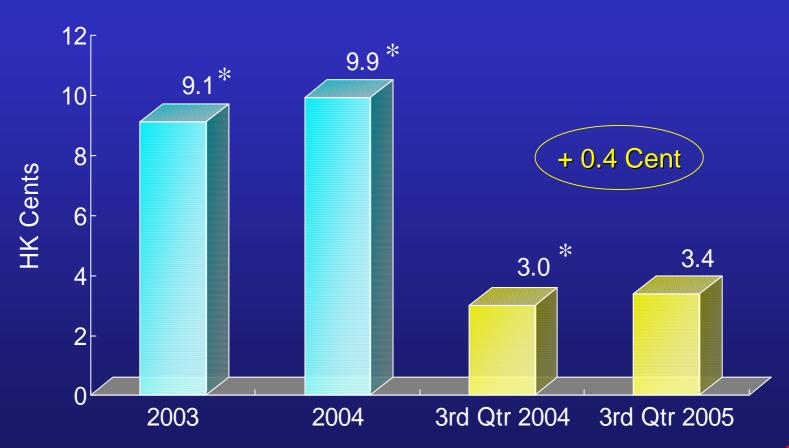
2005 Financial Results Highlights Net Profit as % of Sales – Sep YTD







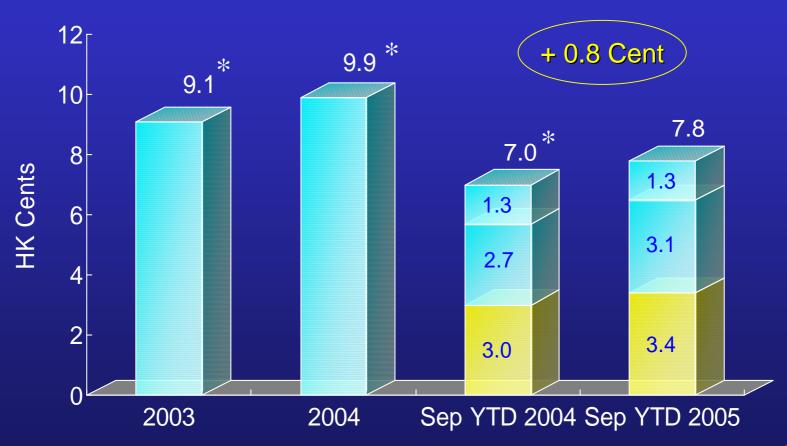
2005 Financial Results Highlights Basic Earnings Per Share – 3rd Quarter







2005 Financial Results Highlights Basic Earnings Per Share – Sep YTD







3rd Quarter 2005 Financial Results Highlights

| | 3 rd Qtr 2004 | 3 rd Qtr 2005 | <u>Change</u> |
|---------------------------------|--------------------------|--------------------------|---------------|
| Group Turnover (HK\$ Million) | 466.8* | 501.4 | +7% |
| Group Net Profit (HK\$ Million) | 20.2* | 22.8 | +13% |
| Net Profit as % of Sales | 4.3%* | 4.6% | +0.3% |
| Basic Earnings Per Share | 3.0 Cents* | 3.4 Cents | +0.4 Cent |





Sep YTD 2005 Financial Results Highlights

| | Sep YTD 04 | Sep YTD 05 | <u>Change</u> |
|---------------------------------|------------|------------|---------------|
| Group Turnover (HK\$ Million) | 1,293.6* | 1,471.0 | +14% |
| Group Net Profit (HK\$ Million) | 46.9* | 52.6 | +12% |
| Net Profit as % of Sales | 3.6%* | 3.6% | - |
| Basic Earnings Per Share | 7.0 Cents* | 7.8 Cents | +0.8 Cent |





2005 Update & Outlook





2005 Circle K Hong Kong Outlook

- Arrival of PRC tourist peaked out
- Gradual increase in retail sales from local consumer spending
- Free newspaper issue
- Rental peaked but pressure on lease renewal
- Inflation pressure on people cost







Retail Asia 2005 Circle China Outlook

- Circle K Dongguan commences operations
- Complete Circle K Shenzhen
 license and infra-structure set up
- Circle K Guangzhou to reach
 45 50 stores







2005 Update & Outlook Forecast Year-End Number of Stores

Circle K

| Hong Kong | 234 |
|-----------------------------|-----|
| Macau | 12 |
| Guangzhou | 50 |
| Dongguan | 10 |
| Zhuhai | 5 |
| Shenzhen | 0 |
| Total | 311 |





2005 Update & Outlook To Summarize

- Consumer spending in Hong Kong market improving but overall operating environment tougher
- Circle K Southern China enters multi-city store growth
- China store number to increase drastically







3rd Quarter 2005 Results Presentation

