

# 3<sup>rd</sup> Quarter 2006 Results Presentation



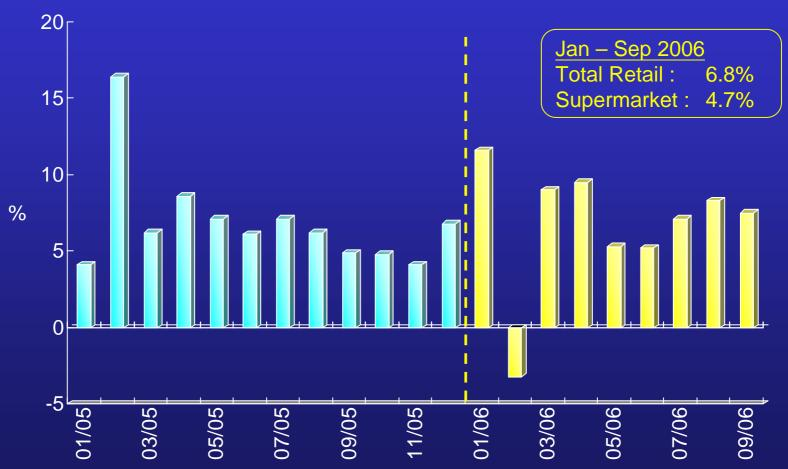


Member of the Li & Fung Group

6 November 2006



## Hong Kong Retail Sales Value Year-on-year % Change







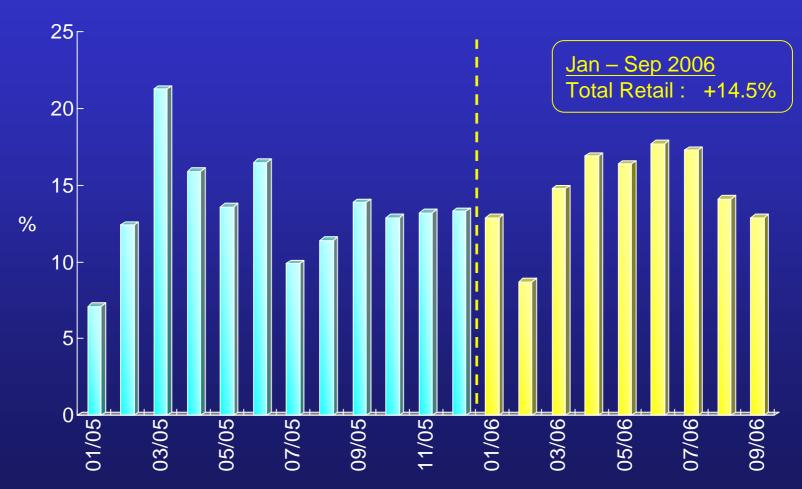
# Hong Kong Market 3rd Quarter 2006 Update

- Mainland tourists arrival leveling off
- Cigarette price increased from \$26 to \$28 per packet
- Newspaper "The Sun" Increased price from \$4 to \$5
- Irrational rental increases
- Retail sites vacancy percentage increasing
- Tighter labour and inflation pressure on wages





### Guangzhou Retail Sales Value Year-on-year % Change

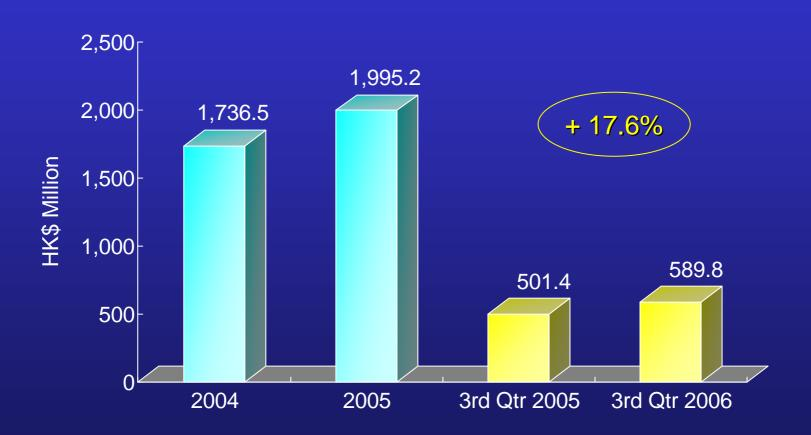




Source: Bureau of Statistics, Guangzhou



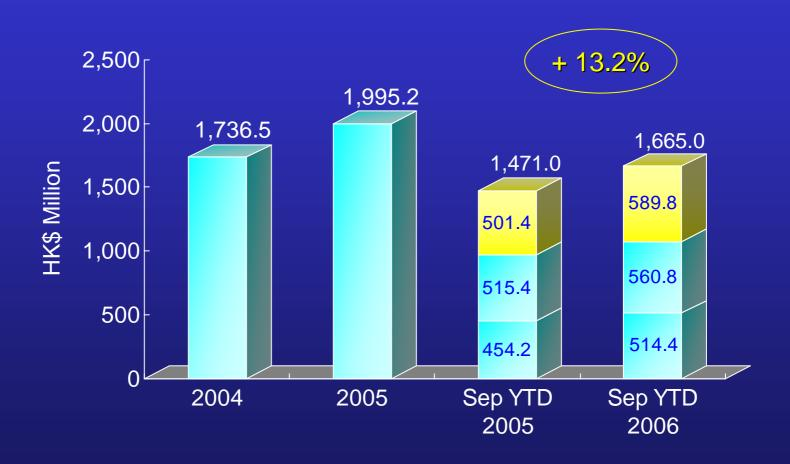
### **2006 Financial Results Highlights Group Turnover – 3rd Quarter**







#### 2006 Financial Results Highlights Group Turnover – September YTD







### 3<sup>rd</sup> Quarter 2006 Financial Results Highlights Number of Circle K Stores

	3 <sup>rd</sup> Qtr 2005	End of 2005	3 <sup>rd</sup> Qtr 2006
Hong Kong	223	230	249
Guangzhou	35	40	47
Dongguan	-	5	7
Shenzhen	-	-	2
Sub Total	258	275	305
Macau	9	11	15
Zhuhai	4	4	6
Total	271	290	326





# Marketing and Promotions Circle K Hong Kong







Summer Surprise

**Smiley Promotion** 





### Marketing and Promotions Circle K Southern China



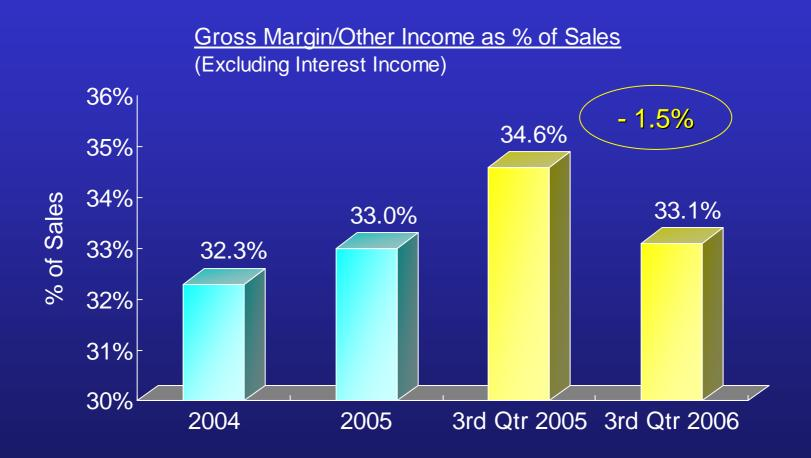


Student Loyalty Program





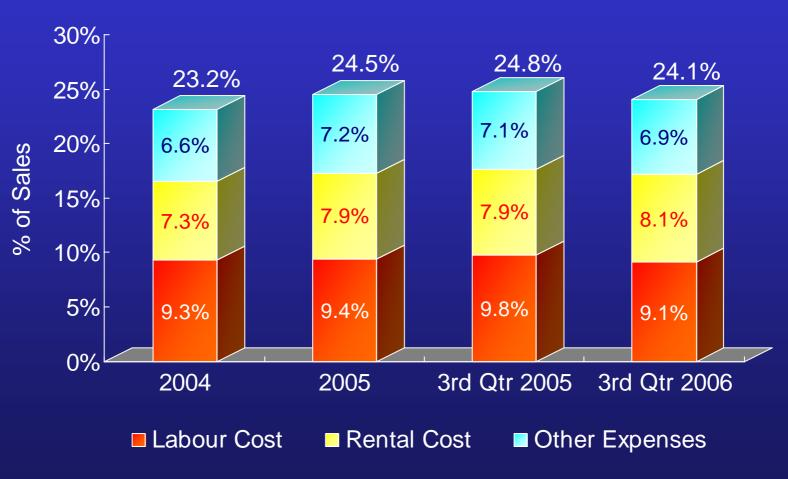
#### **Gross Margin / Other Income**







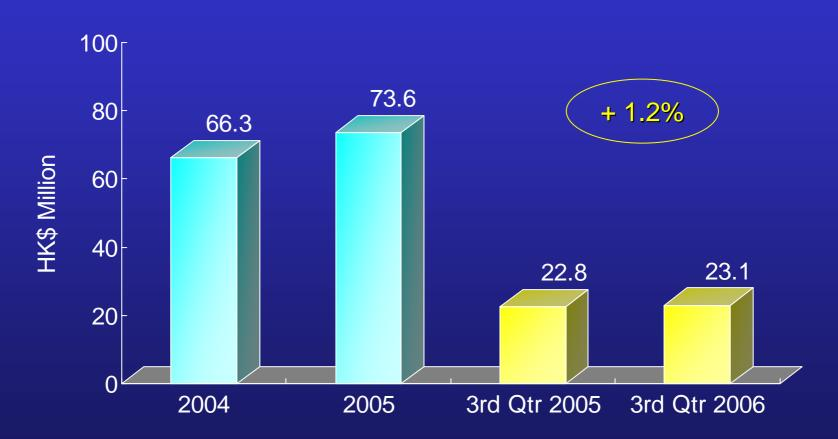
#### **Store Operating Expenses**







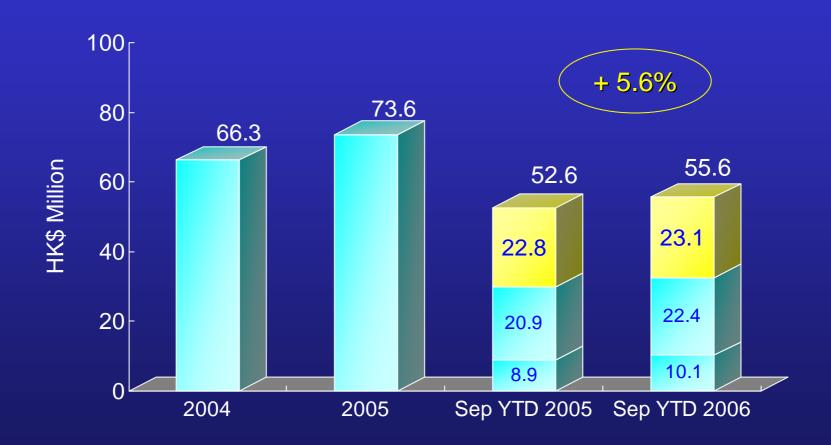
## 2006 Financial Results Highlights Group Net Profit – 3rd Quarter







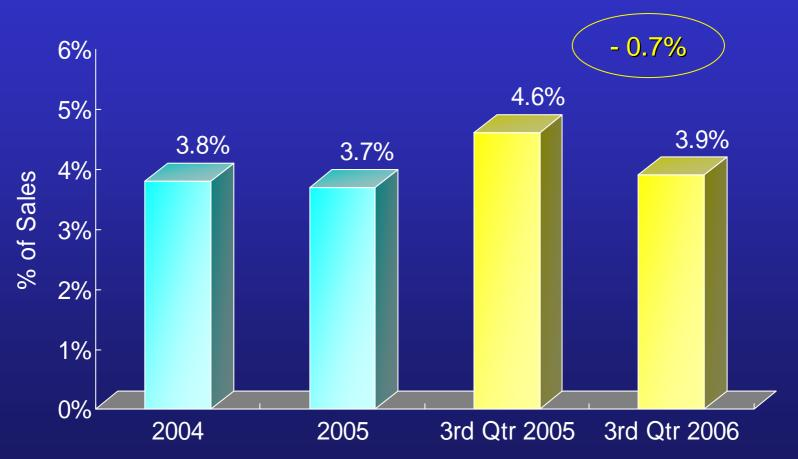
#### 2006 Financial Results Highlights Group Net Profit – September YTD







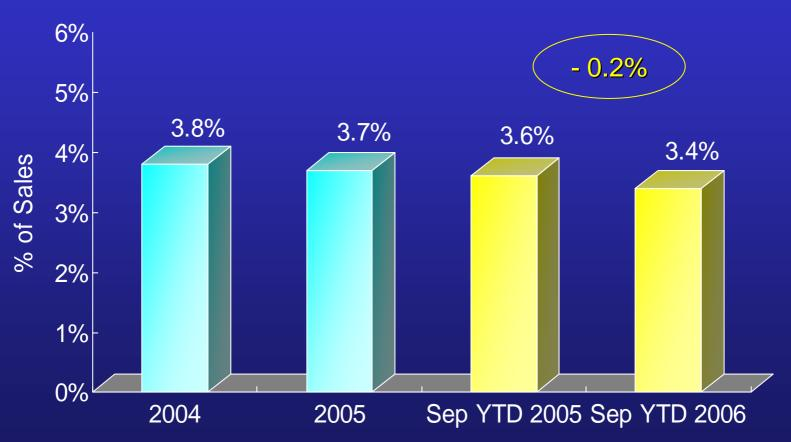
### 2006 Financial Results Highlights Net Profit as % of Sales – 3<sup>rd</sup> Quarter







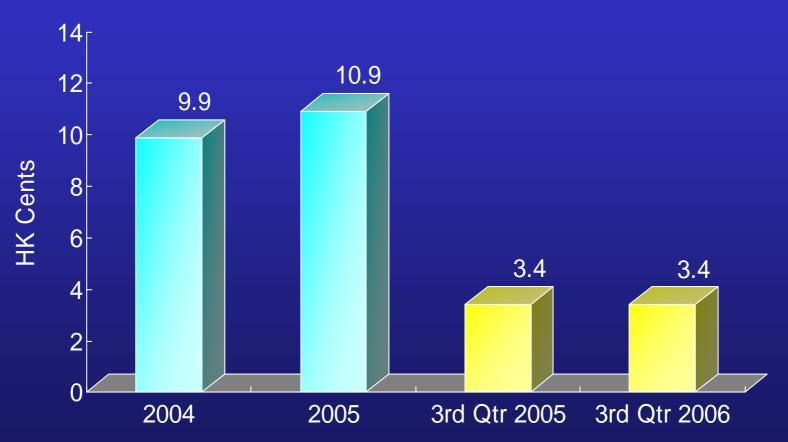
### 2006 Financial Results Highlights Net Profit as % of Sales – September YTD







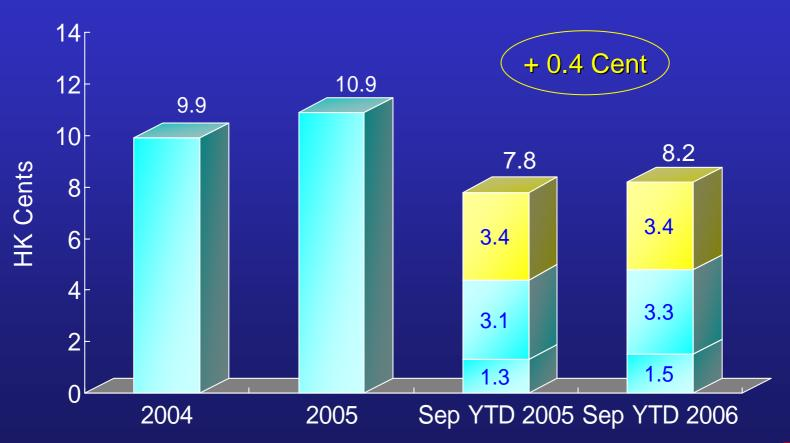
### 2006 Financial Results Highlights Basic Earnings Per Share – 3<sup>rd</sup> Quarter







### 2006 Financial Results Highlights Basic Earnings Per Share – September YTD







# 3<sup>rd</sup> Quarter 2006 Financial Results Highlights

	3 <sup>rd</sup> Qtr 2005	3 <sup>rd</sup> Qtr 2006	Change
Group Turnover (HK\$ Million)	501.4	589.8	17.6%
Group Net Profit (HK\$ Million)	22.8	23.1	1.2%
Net Profit as % of Sales	4.6%	3.9%	(0.7%)
Basic Earnings Per Share	3.4 cents	3.4 cents	1





# September YTD 2006 Financial Results Highlights

	Sep YTD 2005	Sep YTD 2006	Change
Group Turnover (HK\$ Million)	1,471	1,665	13.2%
Group Net Profit (HK\$ Million)	52.6	55.6	5.6%
Net Profit as % of Sales	3.6%	3.4%	(0.2%)
Basic Earnings Per Share	7.8 cents	8.2 cents	0.4 cent





# Total Number of Outlets by End of 2006

	2004 Actual	2005 Actual	2006 Forecast
CK – Hong Kong	205	230	257
CRSC – Guangzhou	20	40	58
CRSC – Dongguan	-	5	12
CRSC – Shenzhen	-	-	6
CRSC Sub-total	20	45	76
CRA Operate	225	275	333
Zhuhai J.V.	-	4	6
Macau J.V.	-	11	15
Total Circle K Stores	225	290	354
Dongguan Sun-High	-	-	200

